# How Partisan is Local Politics? A View from Public Meetings

#### Soubhik Barari Tyler Simko

Department of Government Harvard University

Tufts University April 29, 2021

"There is no Republican or Democratic way to pick up the garbage"

- Fiorella LaGuardia, Mayor of NYC, 1934-1945



Barari, Simko (2021)

Local Public Deliberation

Findings

References

"There is no Republican or Democratic way to pick up the garbage"

- Fiorella LaGuardia, Mayor of NYC, 1934-1945
  - ► Attitudes and voting behavior in state and local politics are increasingly nationalized (Hopkins 2018)



Barari, Simko (2021)

"There is no Republican or Democratic way to pick up the garbage"

- Fiorella LaGuardia, Mayor of NYC, 1934-1945
  - ► Attitudes and voting behavior in state and local politics are increasingly nationalized (Hopkins 2018)
  - ► Though, major economic and legal constraints prevent *outputs* of local governments from being too partisan (Peterson 1981, Gerber and Hopkins 2011, Jensen et al. 2019)

Findings

References

"There is no Republican or Democratic way to pick up the garbage"

- Fiorella LaGuardia, Mayor of NYC, 1934-1945
  - ► Attitudes and voting behavior in state and local politics are increasingly nationalized (Hopkins 2018)
  - ► Though, major economic and legal constraints prevent *outputs* of local governments from being too partisan (Peterson 1981, Gerber and Hopkins 2011, Jensen et al. 2019)
  - ▶ <u>But</u>, fewer constraints on the *inputs* of local governments (i.e. public deliberation)

Data

"There is no Republican or Democratic way to pick up the garbage"

- Fiorella LaGuardia, Mayor of NYC, 1934-1945

Data

- Attitudes and voting behavior in state and local politics are increasingly nationalized (Hopkins 2018)
- ► Though, major economic and legal constraints prevent *outputs* of local governments from being too partisan (Peterson 1981, Gerber and Hopkins 2011, Jensen et al. 2019)
- ▶ But, fewer constraints on the *inputs* of local governments (i.e. public deliberation)
- ► So, is the "politics" of local government today dominated by partisan conflicts at the national level?

**Findings** 

References



► American municipal gov't is both direct and deliberative because of public meetings (Tocqueville 1835, Parkinson and Mansbridge 2012)



- ► American municipal gov't is both direct and deliberative because of public meetings (Tocqueville 1835, Parkinson and Mansbridge 2012)
- $ightharpoonup 20^{
  m th}$  century sunshine laws  $\leadsto$  summarised minutes available

Barari, Simko (2021)

Data

Data



- ► American municipal gov't is both direct and deliberative because of public meetings (Tocqueville 1835, Parkinson and Mansbridge 2012)
- ▶ 20<sup>th</sup> century sunshine laws → summarised minutes available
  - ▶ 21<sup>st</sup> century technology ~ real-time meetings available

Measurement



- ► American municipal gov't is both direct and deliberative because of public meetings (Tocqueville 1835, Parkinson and Mansbridge 2012)
- ▶ 20<sup>th</sup> century sunshine laws → summarised minutes available
  - ▶ 21<sup>st</sup> century technology ~ real-time meetings available
- Participants are disproportionately older, white, home-owning, especially on up-zoning decisions (Schlozman, Verba, and Brady 2013, Yoder 2020b, Einstein, Palmer, and Glick 2018)

Measurement

Data



- American municipal gov't is both direct and deliberative because of public meetings (Tocqueville 1835, Parkinson and Mansbridge 2012)
- ightharpoonup 20<sup>th</sup> century sunshine laws  $\leadsto$  summarised minutes available
  - $\blacktriangleright~21^{st}$  century technology  $\leadsto$  real-time meetings available
- Participants are disproportionately older, white, home-owning, especially on up-zoning decisions (Schlozman, Verba, and Brady 2013, Yoder 2020b, Einstein, Palmer, and Glick 2018)
- ▶ But, we know less about, in general, what both officials and participants deliberate on, how, and if it aligns with local constituency's partisan preferences (Tausanovitch and Warshaw 2014).

Is local politics dominated by nationalized partisan conflicts?



Barari, Simko (2021)

**Findings** 

References

Is local politics dominated by nationalized partisan conflicts?

▶ Data:  $\approx$ 30,000 public meeting video transcripts across  $\approx$ 1,200 municipal governments spanning small towns and large cities.



Data

Is local politics dominated by nationalized partisan conflicts?

- ▶ Data:  $\approx$ 30,000 public meeting video transcripts across  $\approx$ 1,200 municipal governments spanning small towns and large cities.
- MEASUREMENT:



Motivation

Is local politics dominated by nationalized partisan conflicts?

- ▶ Data:  $\approx$ 30,000 public meeting video transcripts across  $\approx$ 1,200 municipal governments spanning small towns and large cities.
- MEASUREMENT:
  - Split municipal meetings into public and officials' speech



Data

#### Is local politics dominated by nationalized partisan conflicts?

- ▶ Data:  $\approx$ 30,000 public meeting video transcripts across  $\approx$ 1,200 municipal governments spanning small towns and large cities.
- MEASUREMENT:
  - Split municipal meetings into public and officials' speech
  - Measure types of local issues and attention to them



Local Public Deliberation

Data

#### Is local politics dominated by nationalized partisan conflicts?

- ▶ Data:  $\approx$ 30,000 public meeting video transcripts across  $\approx$ 1,200 municipal governments spanning small towns and large cities.
- ► MEASUREMENT:
  - ▶ Split municipal meetings into public and officials' speech
  - Measure types of local issues and attention to them
  - Measure intensity and alignment of partisan expression



#### Is local politics dominated by nationalized partisan conflicts?

- ▶ Data:  $\approx$ 30,000 public meeting video transcripts across  $\approx$ 1,200 municipal governments spanning small towns and large cities.
- MEASUREMENT:
  - Split municipal meetings into public and officials' speech
  - Measure types of local issues and attention to them
  - Measure intensity and alignment of partisan expression
  - Measure co-occurrence of partisan frames with local issue mentions



Data

#### Is local politics dominated by nationalized partisan conflicts?

- ▶ Data:  $\approx$ 30,000 public meeting video transcripts across  $\approx$ 1,200 municipal governments spanning small towns and large cities.
- ► MEASUREMENT:
  - Split municipal meetings into public and officials' speech
  - Measure types of local issues and attention to them
  - Measure intensity and alignment of partisan expression
  - Measure co-occurrence of partisan frames with local issue mentions
  - Combine with municipal demographics (ACS) and turnout (voter file)



#### Is local politics dominated by nationalized partisan conflicts?

- ▶ Data:  $\approx$ 30,000 public meeting video transcripts across  $\approx$ 1,200 municipal governments spanning small towns and large cities.
- MEASUREMENT:
  - Split municipal meetings into public and officials' speech
  - Measure types of local issues and attention to them
  - Measure intensity and alignment of partisan expression
  - Measure co-occurrence of partisan frames with local issue mentions
  - Combine with municipal demographics (ACS) and turnout (voter file)
- FINDINGS:



Motivation


Data

#### Is local politics dominated by nationalized partisan conflicts?

- ▶ Data:  $\approx$ 30,000 public meeting video transcripts across  $\approx$ 1,200 municipal governments spanning small towns and large cities.
- MEASUREMENT:
  - Split municipal meetings into public and officials' speech
  - Measure types of local issues and attention to them
  - Measure intensity and alignment of partisan expression
  - Measure co-occurrence of partisan frames with local issue mentions
  - Combine with municipal demographics (ACS) and turnout (voter file)

#### FINDINGS:

Residents' national preferences moderately, but robustly predict overall issue attention and align with partisan expression in meetings



Findings

Data

#### Is local politics dominated by nationalized partisan conflicts?

- ▶ Data:  $\approx$ 30,000 public meeting video transcripts across  $\approx$ 1,200 municipal governments spanning small towns and large cities.
- MEASUREMENT:
  - Split municipal meetings into public and officials' speech
  - Measure types of local issues and attention to them
  - Measure intensity and alignment of partisan expression
  - Measure co-occurrence of partisan frames with local issue mentions
  - Combine with municipal demographics (ACS) and turnout (voter file)
- FINDINGS:
  - Residents' national preferences moderately, but robustly predict overall issue attention and align with partisan expression in meetings
  - Asymmetric: tail of Democrat-branded language in liberal cities



Motivation

Findings

Data

#### Is local politics dominated by nationalized partisan conflicts?

- ▶ Data:  $\approx$ 30,000 public meeting video transcripts across  $\approx$ 1,200 municipal governments spanning small towns and large cities.
- MEASUREMENT:
  - Split municipal meetings into public and officials' speech
  - Measure types of local issues and attention to them
  - Measure intensity and alignment of partisan expression
  - Measure co-occurrence of partisan frames with local issue mentions
  - Combine with municipal demographics (ACS) and turnout (voter file)

#### FINDINGS:

- Residents' national preferences moderately, but robustly predict overall issue attention and align with partisan expression in meetings
- ► Asymmetric: tail of Democrat-branded language in liberal cities
- Not polarized: e.g. hear both liberal "equity" language and conservative "managerial" language everywhere

Data



Motivation

#### Is local politics dominated by nationalized partisan conflicts?

▶ Data:  $\approx$ 30,000 public meeting video transcripts across  $\approx$ 1,200 municipal governments spanning small towns and large cities.

#### MEASUREMENT:

- Split municipal meetings into public and officials' speech
- Measure types of local issues and attention to them
- Measure intensity and alignment of partisan expression
- Measure co-occurrence of partisan frames with local issue mentions
- Combine with municipal demographics (ACS) and turnout (voter file)

#### FINDINGS:

- Residents' national preferences moderately, but robustly predict overall issue attention and align with partisan expression in meetings
- ► Asymmetric: tail of Democrat-branded language in liberal cities
- Not polarized: e.g. hear both liberal "equity" language and conservative "managerial" language everywhere
- ▶ Same local issues **framed** differently in Republican- and Democrat-voting places

Data



Motivation

Partisanship of officials (sometimes) shapes the *outputs* (public goods, services) of local government:



Partisanship of officials (sometimes) shapes the *outputs* (public goods, services) of local government:

- Democratic mayors accrue more debt (Benedictis-Kessner and Warshaw 2016), but spend less on public safety (Gerber and Hopkins 2011)
- Democratic county legislatures spend more (Benedictis-Kessner and Warshaw 2020)
- Democrat and Republican sheriffs comply with ICE at similar rates (Thompson 2020)

Barari, Simko (2021)

**Data** 

Partisanship of officials (sometimes) shapes the *outputs* (public goods, services) of local government:

- Democratic mayors accrue more debt (Benedictis-Kessner and Warshaw 2016), but spend less on public safety (Gerber and Hopkins 2011)
- Democratic county legislatures spend more (Benedictis-Kessner and Warshaw 2020)
- ▶ Democrat and Republican sheriffs comply with ICE at similar rates (Thompson 2020)

Incomplete picture of *inputs*:



Partisanship of officials (sometimes) shapes the *outputs* (public goods, services) of local government:

- Democratic mayors accrue more debt (Benedictis-Kessner and Warshaw 2016), but spend less on public safety (Gerber and Hopkins 2011)
- ▶ Democratic county legislatures spend more (Benedictis-Kessner and Warshaw 2020)
- Democrat and Republican sheriffs comply with ICE at similar rates (Thompson 2020)

#### Incomplete picture of *inputs*:

- We know that in large municipalities, politicians' policies and preferences align with public preferences (Tausanovitch and Warshaw 2014)
- ▶ We think there's more attention to *Redistributive* issues in big liberal cities, and *Allocational* issues in small conservative towns (Peterson 1981)



# **Our Hypothesis About Local Policy-Making**

In local meetings, both the attention paid to local issues



# **Our Hypothesis About Local Policy-Making**

In local meetings, both the attention paid to local issues and how closely local political discussions adopt national partisan language

# **Our Hypothesis About Local Policy-Making**

In local meetings, both the attention paid to local issues and how closely local political discussions adopt national partisan language should differ in predictable ways based on the partisan composition of municipality.






References



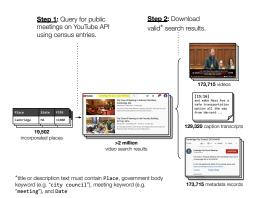




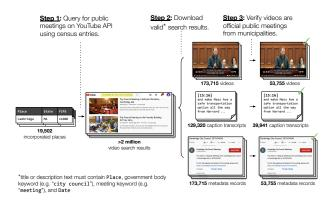
"title or description text must contain Place, government body keyword (e.g. "city council"), meeting keyword (e.g. "meeting"), and Date

Barari, Simko (2021)

Data




#### Data Collection from YouTube



Data

Barari, Simko (2021)

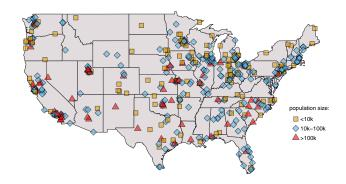
#### **Data Collection from YouTube**



Barari, Simko (2021)

Data

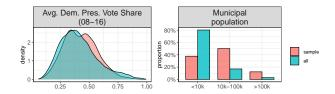
# **Sample Characteristics: Geographic Distribution**



39,941 meetings across 1,222 municipalities in 47 states

References

#### **Sample Characteristics: Representativeness**

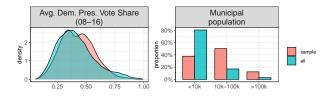


Barari, Simko (2021)

**Findings** 

References

# **Sample Characteristics: Representativeness**



To account for skews, weight all places by inverse model-based sample propensity scores  $\widehat{w}_i^{-1}$  for each municipality *i*:

$$w_i = \operatorname{logit}^{-1} \left( \beta_1 \, s_{j[i]} + \beta_2 \, p_i + \beta_3 \, r_i + \beta_3 \, v_i \right)$$

where  $s_{i[i]}$  is a state indicator,  $p_i$  is municipal population,  $r_i$  is average municipal revenue pierson2015government,  $v_i$  is average Pres. vote share (2008-2016), and  $w_i$ is an indicator for inclusion in our sample.

Local Public Deliberation

Data

Adherence to Robert's Rules of Order helps distinguish speakership.



Barari, Simko (2021)

Adherence to Robert's Rules of Order helps distinguish speakership.

- **I** Identify public comment periods:
  - ► Identify period announcement (e.g. "now accept public comment")
  - Bound each period at first closure phrase (e.g. "seeing none other")

Local Public Deliberation

Adherence to Robert's Rules of Order helps distinguish speakership.

- **I** Identify public comment periods:
  - Identify period announcement (e.g. "now accept public comment")
  - Bound each period at first closure phrase (e.g. "seeing none other")
- **2** Identify individual public comments:
  - Identify speaker introduction (e.g. "my name is")
  - ▶ Bound each comment by sequentially searching for plausible cut-offs:
    - ► Another speaker's introduction or transition (e.g. "next up")
    - First period closure phrase (e.g. "thank you")
    - Municipality's public comment time limit (found for  $\approx$ 100 places)

Findings

**Expectations** 

Adherence to Robert's Rules of Order helps distinguish speakership.

- **1** Identify public comment periods:
  - ► Identify period announcement (e.g. "now accept public comment")
  - ▶ Bound each period at first closure phrase (e.g. "seeing none other")
- **2** Identify individual public comments:
  - ► Identify speaker introduction (e.g. "my name is")
  - ▶ Bound each comment by sequentially searching for plausible cut-offs:
    - ► Another speaker's introduction or transition (e.g. "next up")
    - First period closure phrase (e.g. "thank you")
    - ▶ Municipality's public comment time limit (found for  $\approx$ 100 places)

Findings

Exclude presentations or testimonies from other gov't officials.

Adherence to Robert's Rules of Order helps distinguish speakership.

- **1** Identify public comment periods:
  - ► Identify period announcement (e.g. "now accept public comment")
  - ▶ Bound each period at first closure phrase (e.g. "seeing none other")
- **2** Identify individual public comments:

Data

- ► Identify speaker introduction (e.g. "my name is")
- ▶ Bound each comment by sequentially searching for plausible cut-offs:
  - ► Another speaker's introduction or transition (e.g. "next up")
  - First period closure phrase (e.g. "thank you")
  - ▶ Municipality's public comment time limit (found for  $\approx$ 100 places)
- Exclude presentations or testimonies from other gov't officials.
- ► Racial bias in transcription of speaker names (but internally consistent)
- No regional accent effects, but slight mistranscriptions of ethnic minorities' comments.



Adherence to Robert's Rules of Order helps distinguish speakership.

- **I** Identify public comment periods:
  - ► Identify period announcement (e.g. "now accept public comment")
  - ▶ Bound each period at first closure phrase (e.g. "seeing none other")
- 2 Identify individual public comments:
  - Identify speaker introduction (e.g. "my name is")
  - ▶ Bound each comment by sequentially searching for plausible cut-offs:
    - ► Another speaker's introduction or transition (e.g. "next up")
    - First period closure phrase (e.g. "thank you")
    - Municipality's public comment time limit (found for  $\approx$ 100 places)
  - Exclude presentations or testimonies from other gov't officials.
  - ► Racial bias in transcription of speaker names (but internally consistent)
  - ▶ No regional accent effects, but slight mistranscriptions of ethnic minorities' comments.

We split each meeting into public portion and officials portions  $\leadsto$ exploring individual commenters in future work

Measurement



References

**Correlated Topic Model (CTM)** – probabilistic model to discover and estimate organizations of text ("topics") in a document set, given a selected number *K* of topics (Blei, Lafferty, et al. 2007).



Correlated Topic Model (CTM) – probabilistic model to discover and estimate organizations of text ("topics") in a document set, given a selected number K of topics (Blei, Lafferty, et al. 2007).

1 PRE-PROCESS: Strip transcripts of uninformative language.



Correlated Topic Model (CTM) – probabilistic model to discover and estimate organizations of text ("topics") in a document set, given a selected number *K* of topics (Blei, Lafferty, et al. 2007).

- 1 PRE-PROCESS: Strip transcripts of uninformative language.
- **2** FIT MODELS: Fit for  $K \in \{100, 125, 150, 175, 200\}$  using EM.

Correlated Topic Model (CTM) – probabilistic model to discover and estimate organizations of text ("topics") in a document set, given a selected number *K* of topics (Blei, Lafferty, et al. 2007).

- 1 PRE-PROCESS: Strip transcripts of uninformative language.
- **2** Fit models: Fit for  $K \in \{100, 125, 150, 175, 200\}$  using EM.
- <u>TOPIC LABELS:</u> Remove junk and procedural topics, interpret and label topics using most probable keywords.

Correlated Topic Model (CTM) – probabilistic model to discover and estimate organizations of text ("topics") in a document set, given a selected number *K* of topics (Blei, Lafferty, et al. 2007).

- 1 PRE-PROCESS: Strip transcripts of uninformative language.
- **2** FIT MODELS: Fit for  $K \in \{100, 125, 150, 175, 200\}$  using EM.
- **TOPIC LABELS:** Remove junk and procedural topics, interpret and label topics using most probable keywords.
- 4 ORGANIZE INTO ARENAS: Group topics into broader policy arenas *Allocational, Developmental,* and *Redistributive* (Peterson 1981).

Correlated Topic Model (CTM) – probabilistic model to discover and estimate organizations of text ("topics") in a document set, given a selected number *K* of topics (Blei, Lafferty, et al. 2007).

- 1 PRE-PROCESS: Strip transcripts of uninformative language.
- **2** FIT MODELS: Fit for  $K \in \{100, 125, 150, 175, 200\}$  using EM.
- **TOPIC LABELS:** Remove junk and procedural topics, interpret and label topics using most probable keywords.
- 4 Organize into Arenas: Group topics into broader policy arenas *Allocational, Developmental,* and *Redistributive* (Peterson 1981).
- MODEL SELECTION: Select the highest *K* with fewest omitted substantive topics, and comparable semantic coherence and exclusivity.

Correlated Topic Model (CTM) – probabilistic model to discover and estimate organizations of text ("topics") in a document set, given a selected number K of topics (Blei, Lafferty, et al. 2007).

- 1 PRE-PROCESS: Strip transcripts of uninformative language.
- **2** Fit models: Fit for  $K \in \{100, 125, 150, 175, 200\}$  using EM.
- **TOPIC LABELS:** Remove junk and procedural topics, interpret and label topics using most probable keywords.
- 4 Organize into Arenas: Group topics into broader policy arenas *Allocational, Developmental,* and *Redistributive* (Peterson 1981).
- MODEL SELECTION: Select the highest *K* with fewest omitted substantive topics, and comparable semantic coherence and exclusivity.

#### To avoid model dependence:

- ightharpoonup Topic model with alternative K
- ► Topic model with alternative arena categorization
- ► Topics re-weighted at place-level by IPW weights
- ► Keyword-based topic model from Census of Gov'ts local issues

► How often do local actors adopt the language of national partisans (intensity) and is this language more Democrat- or Republican-leaning (slant)?

Barari, Simko (2021)

- ► How often do local actors adopt the language of national partisans (intensity) and is this language more Democrat- or Republican-leaning (slant)?
- ► Measure how closely actors' speech resembles Democrat and Republican MCs (Gentzkow and Shapiro 2010, Gentzkow, Shapiro, and Taddy 2019)

Local Public Deliberation

- ► How often do local actors adopt the language of national partisans (intensity) and is this language more Democrat- or Republican-leaning (slant)?
- ► Measure how closely actors' speech resembles Democrat and Republican MCs (Gentzkow and Shapiro 2010, Gentzkow, Shapiro, and Taddy 2019)

#### Public commenter in Philadelphia, PA:

"Some of the concern is in the 1800's we may not have known who was lynched for their land but in 2014 I know that the house down the street land belonged to Miss Mary [so] if we're going to be sustainable and [we] are in this initiative ... equality. We have to have families actually get dollars with our public money, we need to make sure the African American people are receiving those dollars which is not necessarily as fair and equitable right now."

- ► How often do local actors adopt the language of national partisans (intensity) and is this language more Democrat- or Republican-leaning (slant)?
- ► Measure how closely actors' speech resembles Democrat and Republican MCs (Gentzkow and Shapiro 2010, Gentzkow, Shapiro, and Taddy 2019)

#### Public commenter in Philadelphia, PA:

"Some of the concern is in the 1800's we may not have known who was lynched for their land but in 2014 I know that the house down the street land belonged to Miss Mary [so] if we're going to be sustainable and [we] are in this initiative ... equality. We have to have families actually get dollars with our public money, we need to make sure the African American people are receiving those dollars which is not necessarily as fair and equitable right now."

#### Elected official in Fairhope, AL:

"It is extremely naive for anyone to think that there would not be heavy abuse of the restrictions on purchase and consumption of alcohol contained in the draft ordinance turning the entire downtown area into an open bar; [it] would not seem to contribute to maintaining the character of our charming town ... beach communities work hard to attract swarms of drinkers, you know, adult and underage they don't care to promote economic growth in their towns ... Fairhope is not a beach community. Fairhope prides itself as being a family-friendly town. It's difficult for me to understand how allowing alcohol to be openly consumed on the city streets 24/7 would contribute to a family-friendly environment."



▶ We have measures of differential Republican usage  $\gamma_j$  of j = 1, ..., 1000 most partisan phrases in Congress from 2009-2016 (e.g. "climate change", "raise taxes", "Jesus Christ") (Gentzkow, Shapiro, and Taddy 2019)



- ▶ We have measures of differential Republican usage  $\gamma_j$  of  $j=1,\ldots,1000$  most partisan phrases in Congress from 2009-2016 (e.g. "climate change", "raise taxes", "Jesus Christ") (Gentzkow, Shapiro, and Taddy 2019)
- ▶ Using observed count  $w_{ij}$  of each partisan phrase j in each municipality i, fit a model (Slapin and Proksch 2008-esque):

- We have measures of differential Republican usage  $\gamma_j$  of  $j=1,\ldots,1000$  most partisan phrases in Congress from 2009-2016 (e.g. "climate change", "raise taxes", "Jesus Christ") (Gentzkow, Shapiro, and Taddy 2019)
- ▶ Using observed count  $w_{ij}$  of each partisan phrase j in each municipality i, fit a model (Slapin and Proksch 2008-esque):

$$w_{ij} \sim \operatorname{Pois}(\lambda_{ij}),$$
 $\lambda_{ij} = \exp(\alpha_j + \underbrace{\beta_i}_{\text{municipality's municipality's partisan intensity}}_{\text{purisan slant}} + \underbrace{\psi_i}_{\gamma_j}.$ 

- We have measures of differential Republican usage  $\gamma_j$  of  $j=1,\ldots,1000$  most partisan phrases in Congress from 2009-2016 (e.g. "climate change", "raise taxes", "Jesus Christ") (Gentzkow, Shapiro, and Taddy 2019)
- ▶ Using observed count  $w_{ij}$  of each partisan phrase j in each municipality i, fit a model (Slapin and Proksch 2008-esque):

$$w_{ij} \sim \operatorname{Pois}(\lambda_{ij}),$$

$$\lambda_{ij} = \exp(\alpha_j + \underbrace{\beta_i}_{\text{municipality's municipality's municipality's partisan intensity}}_{\text{partisan slant}} + \underbrace{\psi_i}_{\gamma_j},$$

► Estimate using Expectation Maximization algorithm



- We have measures of differential Republican usage  $\gamma_i$  of  $j = 1, \dots, 1000$  most partisan phrases in Congress from 2009-2016 (e.g. "climate change", "raise taxes", "Jesus Christ") (Gentzkow, Shapiro, and Taddy 2019)
- $\triangleright$  Using observed count  $w_{ii}$  of each partisan phrase j in each municipality *i*, fit a model (Slapin and Proksch 2008-esque):

$$w_{ij} \sim \operatorname{Pois}(\lambda_{ij}),$$

$$\lambda_{ij} = \exp\left(\alpha_j + \underbrace{\beta_i}_{\text{municipality's municipality's municipality's partisan intensity}}_{\text{partisan slant}} + \underbrace{\psi_i}_{\gamma_j}.$$

Estimate using Expectation Maximization algorithm

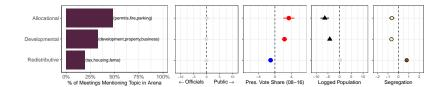
Data

Fit again for public-only ( $\beta_i^{\text{public}}$ ,  $\psi^{\text{public}}$ ) and officials-only  $(\beta_i^{\text{officials}}, \psi^{\text{officials}})$ 

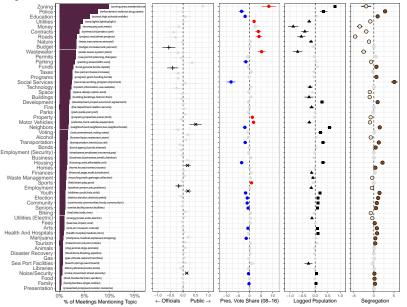


# **Findings**

18 / 33



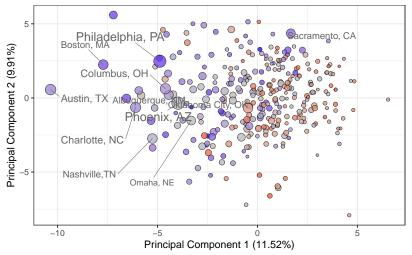
Local Public Deliberation



Motivation Expectations

Barari, Simko (2021)

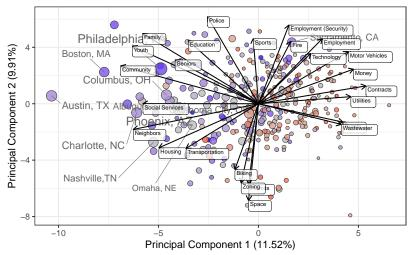
"Summaries" of issue attention correlates with partisan composition



Measurement

"Summaries" of issue attention correlates with partisan composition

top 25 variables with highest √PC1<sup>2</sup> + PC2<sup>2</sup>



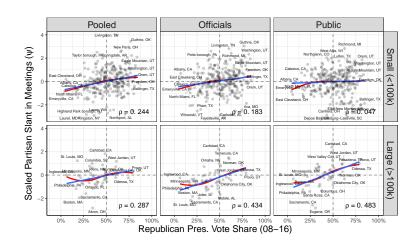
# How Municipalities Deliberate Aligns with How They Vote

Barari, Simko (2021)

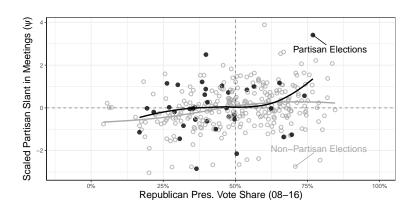
**Findings** 

References

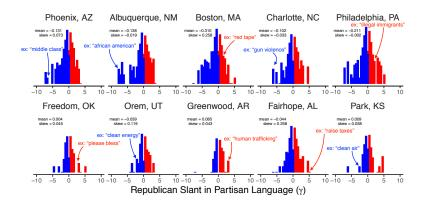
# How Municipalities Deliberate Aligns with How They Vote



# ...And No Difference Between "Formally" Partisan and Non-Partisan Municipalities

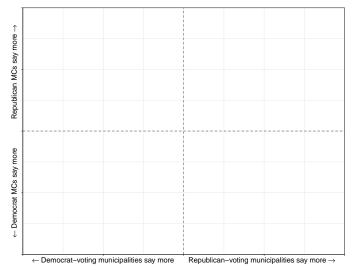


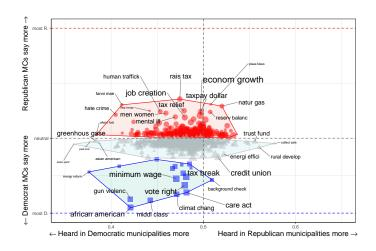
# Distribution of Partisan Expression *Within*Municipalities is Asymmetric, But Not Polarized



Data

Barari, Simko (2021)







Estimate heterogeneities in mentions of four national partisan frames (economic growth, tax relief, racial minorities, climate change)



Estimate heterogeneities in mentions of four national partisan frames (economic growth, tax relief, racial minorities, climate change) in context of local topics:

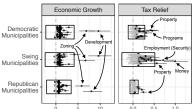
 $log(FrameMentions_{it}) = \beta_{it} Topic_{it} + \beta_0 Num TopicMentions_{it} + \beta_1 log(Num Meetings_i) + \beta_2 Demog_i$ 



Estimate heterogeneities in mentions of four national partisan frames (economic growth, tax relief, racial minorities, climate change) in context of local topics:

 $log(FrameMentions_{it}) = \beta_{it} Topic_{it} + \beta_0 Num TopicMentions_{it} + \beta_1 log(Num Meetings_i) + \beta_2 Demog_i$ 

#### National Republican Frames



Predicted Increase in Usages of Frame in Context of Individual Issue

(Reference topic is Alcohol)

Local Public Deliberation

Expectations

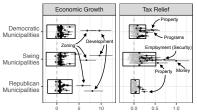
Motivation

Estimate heterogeneities in mentions of four national partisan frames (economic growth, tax relief, racial minorities, climate change) in context of local topics:


 $log(FrameMentions_{it}) = \beta_{it} Topic_{it} + \beta_0 NumTopicMentions_{it} + \beta_1 log(NumMeetings_i) + \beta_2 Demog_i$ 

#### National Republican Frames

Data



#### National Democratic Frames



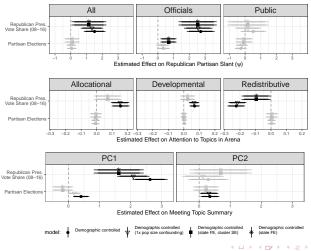
Predicted Increase in Usages of Frame in Context of Individual Issue

(Reference topic is Alcohol)

Barari, Simko (2021)

## **Summary of Model-Adjusted Effects**

All effects persist after adjusting for population size, diversity, segregation, and state:



Expectations

Data

Motivation

Findings

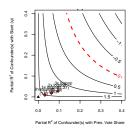
## **Sensitivity Analyses: Slant Alignment Result**


How much omitted variable bias (relative to the the effect of log population size) would be needed to destroy or reverse alignment result?




# **Sensitivity Analyses: Slant Alignment Result**

How much omitted variable bias (relative to the the effect of log population size) would be needed to destroy or reverse alignment result?







**Data** 

#### A More Nuanced View about Partisan Polarization

How strongly a town voted for Trump tells you about its' local politics.

Barari, Simko (2021)

Data

#### A More Nuanced View about Partisan Polarization

#### How strongly a town voted for Trump tells you about its' local politics.

- But, differences in overall issue attention across place are pretty small
- Distribution of partisan slant is nearly identical across places
- Tail of liberal language in liberal cities drives differences in average slant
- Asymmetric *omission* of partisan language and frames (e.g., climate change, racial minorities) from conservative places

Data

## **Concluding Thoughts**

No Democratic or Republican way to pick up garbage



Barari, Simko (2021)

# **Concluding Thoughts**

Barari, Simko (2021)

No Democratic or Republican way to pick up garbage  $\leadsto$  but, in local politics, how often it's discussed (relative to other issues) and whether climate change and racial equity considerations are made <u>is</u> influenced by partisanship.



33 / 33

Local Public Deliberation



Benedictis-Kessner, Justin de and Christopher Warshaw (2016). "Mayoral Partisanship and Municipal Fiscal Policy". In: *The Journal of Politics* 78.4, pp. 1124–1138.



 (2020). "Politics in Forgotten Governments: the Partisan Composition of County Legislatures and County Fiscal Policies". In: *The Journal of Politics* 82.2, pp. 460–475.



Blei, David M, John D Lafferty, et al. (2007). "A Correlated Topic Model of Science". In: *The Annals of Applied Statistics* 1.1, pp. 17–35.



Brown, Jacob R and Ryan D Enos (2021). "The Measurement of Partisan Sorting for 180 Million Voters". In: *Nature Human Behaviour*, pp. 1–11.



Dahl, Robert A (1961). Who Governs?: Democracy and Power in an American City. Yale University Press.



Einstein, Katherine Levine, David M Glick, and Maxwell Palmer (2019). Neighborhood Defenders: Participatory Politics and America's Housing Crisis. Cambridge University Press.



Einstein, Katherine Levine, Maxwell Palmer, and David M Glick (2018). "Who Participates in Local Government? Evidence from Meeting Minutes". In: *Perspectives on Politics*, pp. 1–19.



Gentzkow, Matthew and Jesse M Shapiro (2010). "What drives media slant? Evidence from US daily newspapers". In: *Econometrica* 78.1, pp. 35–71.



Gentzkow, Matthew, Jesse M Shapiro, and Matt Taddy (2019). "Measuring group differences in high-dimensional choices: method and application to congressional speech". In: *Econometrica* 87.4, pp. 1307–1340.



Gerber, Elisabeth R and Daniel J Hopkins (2011). "When Mayors Matter: Estimating the Impact of Mayoral Partisanship on City Policy". In: *American Journal of Political Science* 55.2, pp. 326–339.



Glaeser, Edward (2011). Triumph of the City. Pan.



Hopkins, Daniel J (2018). The Increasingly United States: How and Why American Political Behavior Nationalized. University of Chicago Press.



Jensen, Amalie et al. (2019). "City Limits to Partisan Polarization in the American Public". In: Political Science Research & Methods.



Marschall, Melissa, Paru Shah, and Anirudh Ruhil (2011). "The study of local elections: A looking glass into the future". In: *PS: Political Science and Politics* 44.1, pp. 97–100.



Mummolo, Jonathan (2018). "Militarization fails to enhance police safety or reduce crime but may harm police reputation". In: *Proceedings of the national academy of sciences* 115.37, pp. 9181–9186.



**Data** 



Oliver, J Eric (2000). "City Size and Civic Involvement in Metropolitan America". In: *American Political Science Review*, pp. 361–373.



(2001). Democracy in Suburbia. Princeton University Press.



Oliver, J Eric, Shang E Ha, and Zachary Callen (2012). Local Elections and the Politics of Small-Scale Democracy. Princeton University Press.



Parkinson, John and Jane Mansbridge (2012). Deliberative Systems: Deliberative Democracy at the Large Scale. Cambridge University Press.



Peterson, Paul E (1981). City Limits. University of Chicago Press.



Proksch, Sven-Oliver, Christopher Wratil, and Jens Wäckerle (2019). "Testing the Validity of Automatic Speech Recognition for Political Text Analysis". In: *Political Analysis* 27.3, pp. 339–359.



Schlozman, Kay Lehman, Sidney Verba, and Henry E Brady (2013). The Unheavenly Chorus: Unequal Political voice and the Broken Promise of American Democracy. Princeton University Press.



Slapin, Jonathan B and Sven-Oliver Proksch (2008). "A Scaling Model for Estimating Time-Series Party Positions from Texts". In: *American Journal of Political Science* 52.3, pp. 705–722.

**Findings** 



Sumner, Jane Lawrence, Emily M Farris, and Mirya R Holman (2020). "Crowdsourcing reliable local data". In: *Political Analysis* 28.2, pp. 244–262.

**Data** 



Tausanovitch, Chris and Christopher Warshaw (2014). "Representation in Municipal Government". In: *American Political Science Review*, pp. 605–641.



Thompson, Daniel M (2020). "How Partisan is Local Law Enforcement? Evidence from Sheriff Cooperation with Immigration Authorities". In: *American Political Science Review* 114.1, pp. 222–236.



Tocqueville, Alexis. de (1835). "Democracy in America.". In:



Trounstine, Jessica (2018). Segregation by Design: Local Politics and Inequality in American Cities. Cambridge University Press.



Yoder, Jesse (2020a). "Does Property Ownership Lead to Participation in Local Politics? Evidence from Property Records and Meeting Minutes". In: *American Political Science Review* 114.4, pp. 1213–1229.



(2020b). "Does Property Ownership Lead to Participation in Local Politics?
 Evidence from Property Records and Meeting Minutes". In: American Political Science Review 114.4, pp. 1213–1229.